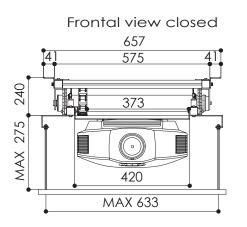




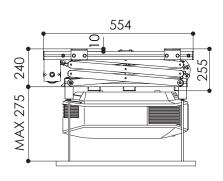
Product data sheet PPL 2170

Dimensions in mm

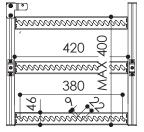


Side view closed

Side view open



Maximum size fixing points projector



TECHNICAL SPECIFICATIONS	
Power supply	220-230 V, 50 Hz
Maximum consumption	184 W
Dimensions lift closed	575 x 255 x 554 mm (WxHxD)
Dimensions lift opened	575 x 1979 x 554 mm (WxHxD)
Maximum projector dimensions	570 x 600 mm (WxD)
Maximum size fixing points of the projector	380 x 400 mm (WxD)
Maximum weight	30 kg
Cable management system	
Universal projector adapter	Included
Up/down wall switch	

Note : This document and specifications herein are confidential and the exclusive property of Vogel's Products b.v. Neither this design nor any information contained in this drawing may be reproduced or disclosed to others without written consent of Vogel's Products b.v. The design and information will not be reproduced, copied or used, either in part or in its entirety, as the basis for the manufacture or sale of items without written permission. Warning: "Bease study all instructions and illustrations carefully before installation. Information in this document is subject to change without further notice.